SEM Specimen Stubs

Short Pin Type

Aluminium

 $\frac{1}{2}$ " Ø (12.5mm) with 3.2mm Ø pin with groove for **Cambridge/LEO**, **Philips, Etec** etc instruments.

S081 $\frac{1}{2}$ " Pin type stub (with groove) pack of 100 **S081/1** $\frac{1}{2}$ " Pin type stub (with groove) pack of 1000

\$182 1/2" Pin type stub (without groove) pack of 100

Brass

\$178 1/2" Pin type stub (with groove) pack of 10

Copper

\$179 1/2" Pin type stub (with groove) pack of 10

1" Ø (25.4mm) Aluminium Short Pin type stub with 3.2mm Ø pin for Cambridge/LEO and Philips instruments.

\$087 1" Pin type stub pack of 50

32mm Ø Aluminium Short Pin type stub with 3.2mm Ø pin for Camscan

\$181 32mm Ø pin type stub pack of 50

Long Pin Type

Aluminium ½" Ø (12.5mm) with 3.2mm pin for Amray

\$180 1/2" Amray pin stub pack of 50

Re-entry Type

32mm (1½") Ø re-entry (dish) type stub for **Cambridge/LEO S091** 32mm (1½") Ø Aluminium re-entry type stub pack of 50

Cylinder Type

Plain cylindrical aluminium stubs for **JEOL** instruments

\$183 10mm Ø x 3.5mm high pck of 50 **S084** 15mm Ø x 5mm high pck of 50 **S082** 10mm Ø x 5mm high **\$085** 15mm Ø x 10mm high pck of 50 pck of 50 **S083** 10mm Ø x 10mm high pck of 50 **S086** 15mm Ø x 15mm high pck of 50 **\$184** 10mm Ø x 12.5mm high pck of 50 **\$089** 32mm Ø x 5mm high pck of 50 **\$185** 12.5mm Ø x 5mm high **\$090** 32mm Ø x 10mm high pck of 50 pck of 50 **\$186** 12.5mm Ø x 10mm high pck of 50 **\$188** 32mm Ø x 20mm high pck of 50 **\$187** 12.5mm Ø x 15mm high pck of 50 **\$189** 50mm Ø x 10mm high pck of 50

Re-entry Type Stub Adapter

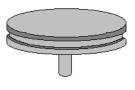
A simple, effective adapter to convert 12.5mm ($\frac{1}{2}$ ") pin stubs to allow 32mm (1.5") \emptyset re-entry dish type stubs to be used on $\frac{1}{8}$ " stage. The ball catch gives a trouble free, quick solution to a difficult problem.

SEM stub adapter - re-entry stub



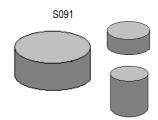






S087

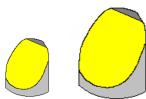






10.1

Phone: +44 (0) 118 981 7775 Fax: +44 (0) 118 981 7881 E-mail: sales@taab.co.uk









Types S100/101



Types S102/103/104/105



S106/107





Angled Type

Aluminium stubs with a chamfered angle of 45° suitable for **JEOL** or **ISI** instruments where fitting stages are not available.

S127	Angled stub 10mm Ø	pack of 10
S190	Angled stub 12.5mm Ø	pack of 10
S126	Angled stub 15mm Ø	pack of 10

Threaded Type

Aluminium stubs threaded with M4 female thread

in base for Hitachi instruments.

S128	Threaded stub 15mm Ø x 6mm high	pack of 50
S191	Threaded stub 25mm Ø x 6mm high	pack of 50
S192	Threaded stub 32mm Ø x 2mm high	pack of 50
	S193	hreaded stub 32mm Ø x 10mm high

Carbon Stubs

Where the background radiation from the specimen stub is troublesome, a specimen stub manufactured from spectroscopic carbon may be used. Stubs for **Cambridge/LEO**, **JEOL** and **ISI** microscopes are available. They can have a *standard* finish or an *ultra smooth* finish for small particles or fibres.

pack of 50

Carbon stub for Cambridge/LEO standard finish	each
Carbon stub for Cambridge/LEO ultra smooth finish	each
Carbon stub for JEOL (10 Ø x 10mm H) standard	each
Carbon stub for JEOL (10 Ø x 10mm H) ultra smooth	each
Carbon stub for ISI (15mm Ø x 10mm H) standard	
Carbon stub for ISI (15mm Ø x 10mm H) ultra smooth	each
	Carbon stub for Cambridge/LEO <i>ultra smooth</i> finish Carbon stub for JEOL (10 Ø x 10mm H) standard Carbon stub for JEOL (10 Ø x 10mm H) <i>ultra smooth</i> Carbon stub for ISI (15mm Ø x 10mm H) standard

Carbon Disc on Stub

This is an economical solution to the need for a light element surface for mounting specimens that are to be used for microanalysis. The carbon disc is 3mm thick and is glued to a standard $\frac{1}{2}$ (12.5mm) stub.

Supplied in batches of 8 stubs in a stub storage box.

S111 Box of 8 carbon covered ½" (12.5mm) stubs

Beryllium Discs (Planchettes)

An alternative to carbon as a support for certain applications. Two types are available:

1) 50µm Beryllium laminate on a copper support to give excellent price/performance. The laminate Be/Cu is thick enough to reduce background radiation to levels achieved by solid Be. In addition, the ductile Cu layer will inhibit fracture of the brittle Be.

The above are also available with a *raised and numbered grid* for easy location in the SEM **D217** Be/Cu disc 1cm Ø x 0.25mm **D219** 2.5cm Ø x 1mm

D218 Be/Cu disc 1.27cm Ø x 0.25mm

2) Solid beryllium discs 50µm thick

D220 Be disc 10mm \emptyset **D221** Be disc 12.5mm \emptyset **D222** Be disc 25mm \emptyset

Phone: +44 (0) 118 981 7775

Fax: +44 (0) 118 981 7881

Preparation Stand for SEM Specimens


A cylindrical aluminium block for holding up to 10 specimen mounts for attachment of, or manipulation of samples. A rubber 'O' ring retains the mounts.

M168Mounting block - pin stubseachM169Mounting block - 10mm cylinderseach



Storage Boxes for SEM

TAAB offers a range of storage boxes that will accept specimen mounts in common use. The units consist of a transparent plastic box containing a white plastic insert. The specimen mounts are a push fit into the appropriate holes and do not shake loose during transportation. There is sufficient height above the specimen (approx. 12mm) to permit the storage of very thick mounted specimens. An identification label is enclosed to record specimens.



B098	Storage box for 8 x ½" pin type mounts	each
B157	Storage box for 8 x 10mm Ø mounts	each
B099	Storage box for 8 x 15mm Ø mounts	each
B158	Storage box for 3 x 32mm dish type mounts	each

Wooden Box

B097 Storage box for 54 x ½" pin type mounts each



B097

SEM-STOR Economical Storage

Sem-Stor is the answer to economical storage of SEM specimens. It is made from cardboard and has a fold-up insert that takes 8 specimen mounts of the $\frac{1}{2}$ " pin type. The front lip of the box is cut away for convenient observation and handling of stubs. Shipped flat, makes up into a 7 x 3.8 x 3.5cm high box.

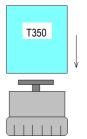
B135 Sem-Stor cardboard storage box for ½" mounts each Sem-Stor cardboard storage box for ½" mounts per 100



Single Stub Storage Tube

For storage or transportation. The SEM stub pin is a tight push fit inside the cap that is then placed in the clear acrylic tube. A secure and effective method for post or pocket.

T350 Single stub storage tube pack of 5
T350/1 Single stub storage tube pack of 25



Tweezers for Stubs

Tweezers specially designed for handling 1/2" specimen stubs commonly used in SEM.

T137 Tweezer for ½" stubs each

SEM stub handling tool - A simple robust tool to fit 12.5mm pin stubs as an alternative to T137 suitably angled to allow convenient handling of the stubs in confined areas. The beryllium copper prongs allow a firm grip to be repeatedly achieved without loss of spring tension.



0-1

T330



T329

Tweezer for Hitachi Stubs

T330

T329 Special tweezer for handling 15mm Ø Hitachi stubs each

10.3

SEM Specimen/Stub Adhesives

A listing of many different adhesive methods for attaching specimens to SEM mounts.



Colloidal Graphite

A suspension of pure, fine colloidal graphite in water or in isopropanol based solution. To form a conducting dry film of graphite on a variety of materials.

C107	Colloidal graphite - aqueous base	500g
C126	Colloidal graphite - isopropanol base	500g



Silver Paint

An air drying paint containing silver flakes. Dries to form a conducting film that is ideal for sample mounting.

S269	Silver paint	10g
S270	Silver paint	50g



A thinner to reduce the thickness of our silver paint S066 to make thin conductive tracks on the specimen for microprobe work.





Silver Epoxy Adhesive

A two part silver filled epoxy adhesive providing a conducting joint and bond. Silver content 70%. Information sheet provided with each pack.

\$055 Silver epoxy adhesive pack of 10g



Conducting Carbon Cement (Leit-C)

A suspension of very fine carbon particles in a volatile carrier. Suitable for forming a conducting film bond between specimen or carbon disc to stub.

C198Carbon cement (Leit-C)30gC198/1Thinners for Leit-C30ml



Leit-C Plast

A plasticine like material with low outgassing properties suitable for use in the high vacuum of the SEM. Leit-C Plast is a conductive material requiring no additional coating and is suitable for many applications in specimen preparation.


C199 Leit-C-Plast 15g



Tempfix

A thermoplastic adhesive that when applied to a heated stub at approximately +40°C yields a sticky surface suitable for holding specimens. It dries quickly to a very smooth surface and remains stable under the SEM.

T328 Tempfix set



Microstik

A clear adhesive for mounting small particles. Provides an ultrathin base when applied to the SEM specimen mount. Dries quickly and is non-conductive

E-mail: sales@taab.co.uk

M167 Microstik solution 14ml

10.4

Conducting Film Aerosol

A rapid method of spraying a conductive film onto SEM specimens such as pieces of biological tissue. Effects are not permanent so it is ideal for rapid examination in the SEM.

C212 Conducting film aerosol

397ml can

Carbon Discs

A range of discs 3mm thick with diameters of 12.5mm, 15mm or 25mm for mounting specimens in the SEM.

C304/10 Carbon discs 12.5mm \varnothing pack of 10 C305 Carbon disc 15mm \varnothing C305/10 Carbon discs 15mm \varnothing pack of 10 C306/10 Carbon discs 25mm \varnothing pack of 10



Conducting

Conductive Carbon Adhesive Discs

For SEM stubs. An improvement on double sided tape. These new doubly adhesive carbon based discs ensure good electrical connection whilst retaining the benefits of a quick mounting method.

 C263/N
 9mm Ø
 pack of 100

 C249/N
 12mm Ø
 pack of 100

 C252/N
 25mm Ø
 pack of 51



Sulphur-Free Conductive Carbon Discs

Adhesive discs with low background for microanalysis


C272 Sulphur-free conductive carbon tabs 12mm Ø pack of 120



Double Sided Sticky Carbon Tape

Highly conductive tape for SEM and EDS applications The double adhesive and conductive design permits quick mounting of samples without using liquid or colloidal adhesives. The tape is relatively solid and non-porous and does not absorb small samples. Thickness is 0.16mm.

C261Carbon tape 8mm x 20m longeachC277Carbon tape 12mm x 20m longeachC278Carbon tape 50mm x 20m longeach



Conductive Carbon Adhesive Sheet

For SEM or EDS we have available double sided carbon sheet for eliminating background X-rays. When cut to size it is easy to place on SEM stubs and is contaminant free.

C206 Carbon conductive adhesive sheet 5 x 12cm pack of 10



Sticky Tabs

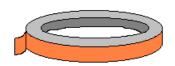
Sticky tabs maybe affixed to most types of stubs. Once affixed to the top of a stub simply remove the peel-off tab to leave a $\frac{1}{2}$ " (12.7mm) Ø layer of adhesive to which small specimens can be fixed, or impressions such as fingerprints can be made in the adhesive for examination. Non conducting and the strong silicone adhesive does not outgas in the vacuum. The adhesive can be removed with acetone.

T199 Sticky tabs pack of 100



10.5

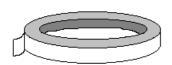
Phone: +44 (0) 118 981 7775 Fax: +44 (0) 118 981 7881 E-mail: sales@taab.co.uk



Copper Tape

Copper strip with pressure sensitive adhesive backing. Ideal for static charging problems etc.

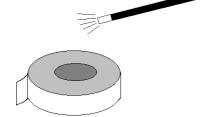
T188 Copper tape 12mm x 16m per roll



Aluminium Tape

Two sizes of aluminium strip with pressure sensitive adhesive backing. Ideal for conductive connections etc.

T189 Al tape 12mm x 55m x 0.09mm per roll **T189/1** As T189 but 0.13mm thick **T190/1** As T190 but 0.13mm thick **T190/1** As T190 but 0.13mm thick



Magic Tape

This 3M tape is transparent when affixed to objects and makes amending and updating documents easy. It is ideal for making small labels being easy to type or write on and is invisible on photocopies.


T191 Magic tape 12mm x 66m per roll
T523 Magic tape 25mm x 66m per roll



Double Sided Tape

A thin double sided sticky tape in two widths suitable for mounting specimens and for general SEM work.

T063Double sided tape 12mm x 66mper rollT064Double sided tape 38mm x 66mper roll



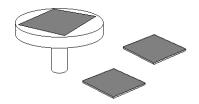
EDS spectrum of silver sheet S331

Silver Conducting Adhesive Sheet

Highly electrically conductive sheet 5 x 12 x 0.16cm thick suitable for cutting and sizing to samples for SEM.

- Little outgassing under vacuum
- Doesn't absorb or penetrate specimens

S331 Silver conductive sheet pack of 5



Silicon Chip Specimen Supports

Si-chips are opaque, of low electrical resistance and have surface properties equal to glass. They are chemically inert and make good substrates for growing or mounting cells or ferritin particles. They are useful for determining resolution and contrast capabilities of the "in-the-lens" SEMs equipped with high brightness electron emitters. Si-chips are precleaned before packing

E-mail: sales@taab.co.uk

\$332 4" (10cm) silicon wafer diced into approx. 270 chips 5 x 5mm

Scintillator Discs

Plano P47 Scintillator Discs

These discs are highly recommended for routine use, being coated with a very uniform layer of carefully selected P47 phosphor. They have a high signal output and a good working life. They should not normally be coated with aluminium unless cathodoluminescence studies are envisaged. An aluminium coating reduces the efficiency by some 20%. Discs are available for all principal types of microscopes. Special sizes are available on request.



YAG Single Crystal Scintillator Discs

Yttrium Aluminium Garnet has a very fast response time of 50-60 ns and unlike plastic or most phosphor scintillators they do not degrade when bombarded by electrons or ions. They are very suitable for high current operations and have a very long lifetime. Light emission peaks about 560nm, response time below 5kV is better with YAG than for P47. The crystal should be coated with 50nm of aluminium before use. If the layer becomes damaged it can be removed with sodium hydroxide without damaging the surface of the crystal. The crystal is mounted with the matt surface in contact with the light pipe as this has been shown to increase efficiency.

The discs are all 1mm thick unless otherwise specified.

YAP Single Crystal Scintillator Discs

Yttrium Aluminium Perouskite crystals are more efficient in light output than YAG (see graph). Also the emission spectrum peaks at about 378nm which corresponds closely to the maximum sensitivity of the S11 photo multiplier that is in general use in most electron microscopes. There is therefore a significant improvement in signal by using the YAP crystal rather than the YAG. The decay time of YAP crystals is 40ns compared with YAG of 80ns, so overall performance of YAP is superior to YAG.

Primary beam 1 - 3.10° A 1 - 3

Usage Chart

Diameter	Instrument	P47	YAG	YAP
7.7mm	ISI Mini SEM	S214	S214/G	S214/P
8.8 x 2mm	JEOL, JSM, T20, T200, 840	S215	S215/G	S215/P
9.0 x 3mm	ETEC	S216	S216/G	S216/P
10.0mm	Cambridge/LEO (except S600), AMR1200	S217	S217/G	S217/P
12.0mm	Cambridge S600	S218	S218/G	S218/P
12.0 x 0.17mm	Zeiss SEM	S219	S219/G	S219/p
12.4 x 3.2mm	Cameca	S220	S220/G	S220/P
13.7mm	ISI, JEOL	S221	S221/G	S221/P
16.4 x 0.17mm	Zeiss, Novascan, Semco/Zeiss	S222	S222/G	S222/P
18 .0mm	Camscan/Balscan	S223	S223/G	S223/P
19.8mm	Hitachi with metal ring	S224	S224/G	S224/P
20.0mm	JEOL except JSM T20, T200, 840, AMR1000, 1400, 1600, 1700	S225	S225/G	S225/P
20.0 x 2mm	Philips	S226	S226/G	S226/P

10

SEM, TEM, STM Supplies



Phosphor Powder

For those wishing to prepare their own scintillator discs, TAAB offers a P47 phosphor powder to a specification recommended for scintillator coating.

P065 Phosphor powder P47

25g

SEM Specimen Holders and Mounts

A wide range of multi stub and specimen mounting clamps for SEMs is available to fit most scanning electron microscopes that extend the range and versatility of the instrument. They allow either a number of stubs to be loaded into the SEM at the same time as in the case of the multi stub holder or alternatively samples of irregular shape can be examined by use of one of the specimen clamping devices. The clamping devices can also be used where it is difficult or impossible to attach a sample to a normal stub. When ordering please give full details of the SEM including accessories.


Multi Stub Holder



This holder will accommodate 20 pin type stubs 12 at an angle of 45°, 8 horizontal. The top part of the holder has been removed allowing samples to be examined at zero tilt. The holder may need factory modification to match the microscope to which it is to be fitted. Please state make and model of SEM.

S163 Multi stub holder 65mm Ø x 15mm H for SEM specimen stubs

Bar Clamp




This bar type specimen clamp has a standard pin stub type mount on the reverse side and will accommodate specimens up to 72mm wide. The reversible jaws operate independently allowing the area of interest to be positioned accurately within the travel limits of the microscope stage. When ordering please specify model of microscope, stage type in use, and any other accessories such as X-ray or back scattered detectors.

Overall length 102mm Width including jaw mechanism 42mm Width of bar 16mm Height (excl base mount) 19mm

S160 Bar clamp

Thumbwheel Clamp



The thumbwheel clamp has single operation symmetrical vice motion with reversible clamping bars to give different sized indentations to clamp irregular shaped specimens. Two models are available for specimens up to 34mm or up to 51mm

S161 Thumbwheel clamp 34mm

Base length 62mm (including thumbwheel mechanism 72mm)

Width 42mm, Height (excl base mount) 27mm, Max jaw opening 34mm

\$162 Thumbwheel clamp 51mm

Base length 82mm (including thumbwheel mechanism 96mm)

Width 58mm, Height (excl base mount) 30mm, Max jaw opening 51mm





1) A 12.5mm slotted aluminium pin stub with two Allen screws allowing the specimen to be securely clamped for examination. Allen key supplied.

\$402 Slotted specimen stub with two screws

2) A gripping pin stub with slot and single screw to allow specimens to be mounted edge-on for examination (designed at the University of Leicester).

\$403 Gripping stub



10.8


Phone: +44 (0) 118 981 7775

Fax: +44 (0) 118 981 7881

Multi Stub Holder - Flat

A carousel style multiple pin stub holder that will hold eight 12.7mm pin stubs.

S396 Multi stub holder, flat (please state make and model of SEM)



Multi Stub Holder - Flat Top

This flat top holder permits seven (7) 12.5mm pin stubs to be loaded into the SEM at one

Overall diameter 39mm Height (excl base mount) 16mm

S296 Multi stub holder - flat top for Hitachi

S296/A Multi stub holder - flat top for other instruments (please specify)



Multi Stub Holder - Conical

Conical shaped pin stub holder. Will fit Hitachi SEM stages without affecting standard tilt and rotation. Accepts six (6) stubs at an angle of 45°.

Overall diameter 39mm Height (excl base mount) 16mm

S164 Multi stub holder - conical for Hitachi

\$164/A Multi stub holder - conical for other makes (please specify)




Specimen Clamp

This clamp is supplied with five interchangeable jaws for accommodating samples of different sizes. Maximum width is 20mm.

Overall length 39mm, Overall width 26mm, Height (excl base mount) 16mm

\$165 Specimen clamp for Hitachi

\$165/A Specimen clamp for other makes (please specify)



Stub Adapters

These adapters allow JEOL, ISI/ABT and Hitachi users to accommodate the standard pin stubs of the European and American manufacturers. The conversion cylinder contains a clip to hold the pin stub.

S367 Converter for JEOL, 10mm Ø cylinder S367/1 Converter for JEOL, 12.5mm Ø cylinder Converter for ISI/ABT, 15mm Ø cylinder

S367/3 Converter for Hitachi, 15mm Ø cylinder with M4 internal thread



Lacomit Varnish and Remover

For those who wish to prepare thinned TEM specimens by one of the 'window' techniques, Lacomit is a peelable varnish for blanking off the portions of the specimen that are not to be polished. A solvent remover is also available. Both reagents are flammable and special transportation and limitations apply for shipping overseas.

L063 Lacomit varnish 500ml L064 Lacomit remover 500ml





M-Bond™ 610 Adhesive

A non-conductive two-component, solvent-thinned, epoxy-phenolic adhesive for high performance applications. Chemically resistant providing a thin layer of glue with good ion milling properties. Has low viscosity with minimum creep, hysteresis and linearity problems. Solids content is 22%. It is an excellent adhesive for mounting samples for TEM dimpling and bonding of samples to TEM grids for imaging or FIB. Operating temperature range short term is -269° to +370°C; long term, -269° to +260°C.


This may be the widest temperature range general-purpose adhesive that is available. Kit contains: Resin (4 bottles 14g each) Curing Agent (4 bottles 11g each), 4 brush caps for dispensing mixed adhesives, 4 disposable mixing funnels and instructions. **A086**



Hitachi Three Stub Holder

An aluminium holder with M4 thread that will accommodate three 15mm Hitachi stubs.

\$397 Hitachi holder for three stubs



Hitachi Holder for Six Pin Stubs

An aluminium holder with M4 thread to accommodate six pin stubs.


\$398 Hitachi holder for 6 pin stubs



Freeze Drying Holder for Pin Stubs

A holder for five 12.7mm pin stubs for drying, carbon or metal coating. Dimensions: 37.5mm Ø x 12.5mm high

\$399 Freeze drying, metal coating holder

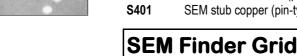



SEM Stub for TEM Grids

In some applications (e.g. some SEM/EDX) results are improved if particulate samples are mounted on thin films deposited onto TEM grids. This pin-type aluminium stub allows four grids to be held securely for SEM work. There is a hole under each grid to reduce the backscatter component in electron collection and prevent extraneous X-ray collection.

SEM stub aluminium (pin-type) for TEM grids

SEM stub copper (pin-type) for TEM grids for cryo applications





This finder grid incorporates several easy location features for the identification of areas of special interest. Grid available in copper, nickel or gold.

- The annular ring identifies North, East, South and West
- The four quadrant markers are tapered towards the centre
- 100 radial sectors are easily identified by reference to decimal numbers in the annular rim and alphabet letters in the four quadrants
- A matt surface on one side is for correct positioning matt side up

Overall diameter 10mm Thickness 50µm

G197 SEM finder grid copper (10) **G198/G** SEM finder grid gold (5)

G198/C SEM finder grid *nickel (10)*

AFM/STM/SPM Accessories

Highly Orientated Pyrolytic Graphite

H.O.P.G is widely used as a substrate for AFM/STM specimens. It can also be used as a calibration specimen.

G260 H.O.P.G.

piece approx. 10 x 10 x 2mm

Metal Specimen Discs

These high quality discs for SPM are manufactured with smooth edges and consistently flat surfaces.

D245 SPM specimen discs, 12mm Ø, pack of 50 SPM specimen discs, 15mm Ø, pack of 50

D245 12 15 D246 19.9 12 15

Mica Mounting Discs and Glass Coverslips

An alternative to metal discs for certain applications.

M406 Mica discs 9.9mm Ø, pack of 10M407 Mica discs 14mm Ø, pack of 10

C302 Round glass coverslips, 12mm Ø, box of 100C303 Round glass coverslips, 15mm Ø, box of 100

Dispenser for Discs

An easy and clean way to store and dispense SPM discs. The plastic package containing the discs is inserted into the dispenser and a single disc can be dispensed with a simple turn of the cylinder. This can then be picked up using the disc gripper. The dispenser is suitable for $12 \text{ or } 15 \text{mm} \ \emptyset$ discs.

D247 SPM disc dispenser

Disc Gripper

A gripper specially designed to pick up discs from a flat surface without damage due to the rubber coated tips.

G199/12 Gripper for $12mm \varnothing discs$ **G199/15** Gripper for $15mm \varnothing discs$



Disc Carrier/Storage

A practical and dust-free way to store 12mm and 15mm \emptyset discs. Discs are placed face down in a stepped cavity that prevents damage to the specimen, The sliding cover secures the disc in position.

D248Disc carrier to take ten (10) 12mm \emptyset discsD249Disc carrier to take eight (8) 15mm \emptyset discs





Magnetic Pick-up Tool

E-mail: sales@taab.co.uk

Magnetic Pick-up Tool

A convenient magnetic tool for for picking up and manoeuvring discs without damage to the specimen.

T543 Magnetic pick-up tool